

eLICENSE GUIDE: CHANGE OF ADDRESS

Updated 4-23-2018

If you need help logging in, registering, creating an account, or have any other technical issues with eLicense Ohio, please call the eLicense Customer Service Center at 855-405-5514, Monday-Friday, 8:00am to 5:00pm.

To request a change of address, you must access the portal using the eLicense system at https://elicense.ohio.gov/

Once you navigate to the main page, click on the button over the picture that says: "LOG IN, CREATE YOUR ACCOUNT."



If this is your <u>FIRST TIME</u> using the new eLicense Ohio portal, you will need to register your contact information. To do so, follow the instructions in **PART A** and **PART B** of this guide.

If you have **ALREADY** created an account, follow the instructions in **PART B** of this guide.



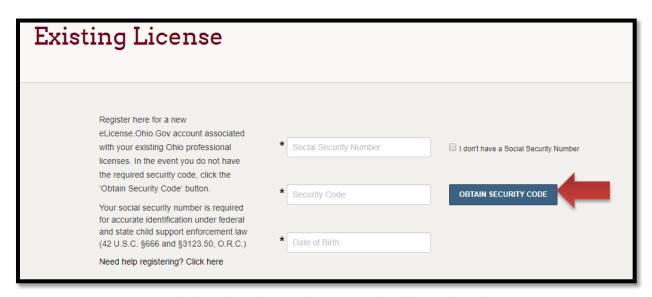
PART A: CREATING AN ACCOUNT FOR AN EXISTING BOARD OF PHARMACY LICENSE

If you have an existing license with the Board of Pharmacy, select "I HAVE A LICENSE." If you are seeking to apply for a new license, select "I DON'T HAVE A LICENSE" and follow the instructions.



To register your existing license with the system, you will need **your social security number** and the **security code** provided to you by the Board of Pharmacy.

You can retrieve your security code by clicking the blue button next to the security code field, but it can only be sent to email address on file with the Board of Pharmacy.

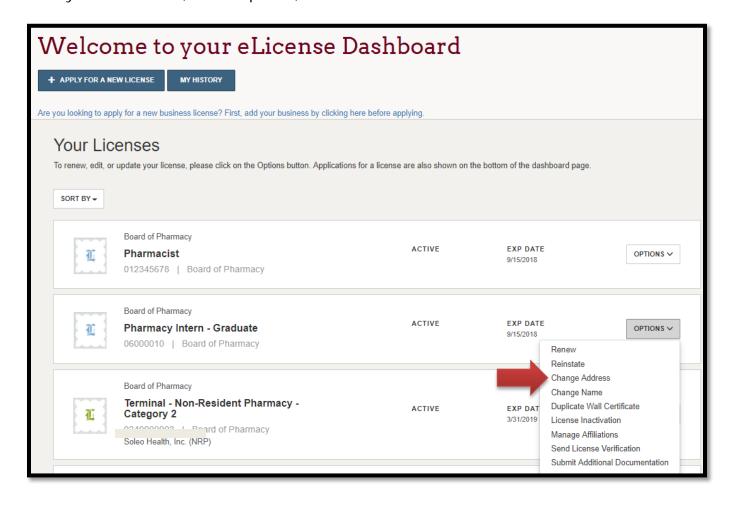


After registration, you will then be directed to your dashboard and can continue to **PART B** of this guide.

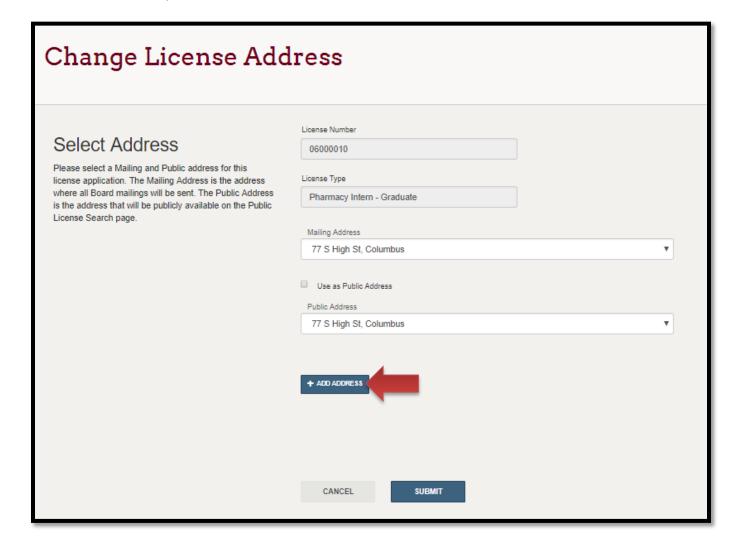
PART B: REQUESTING A CHANGE OF ADDRESS

After logging in, you will be directed to your eLicense Dashboard.

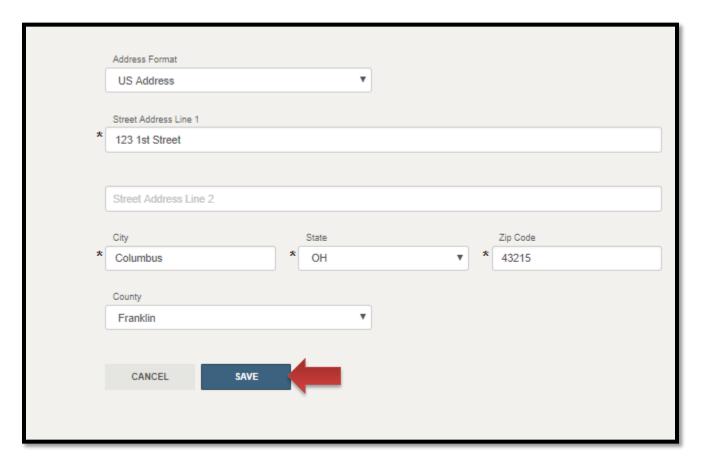
From your license tile, select options, then select CHANGE ADDRESS.



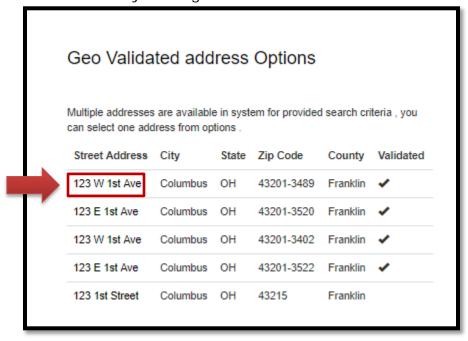
Next, fill out all required fields and select ADD ADDRESS



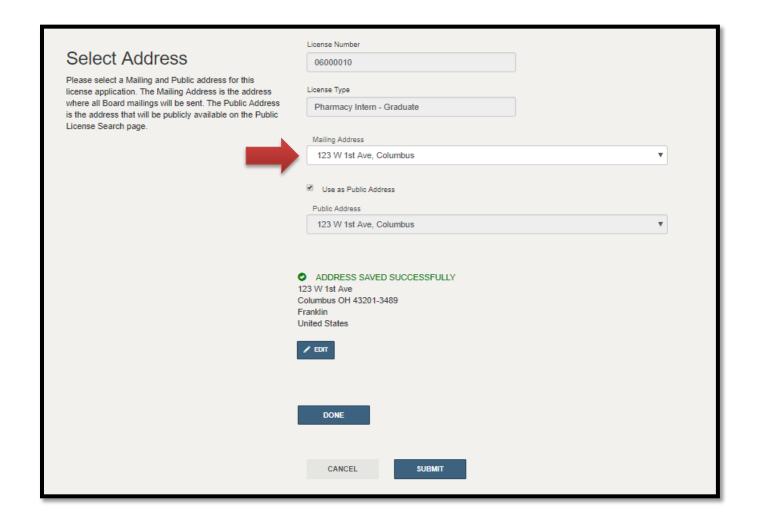
Enter new address information and select SAVE



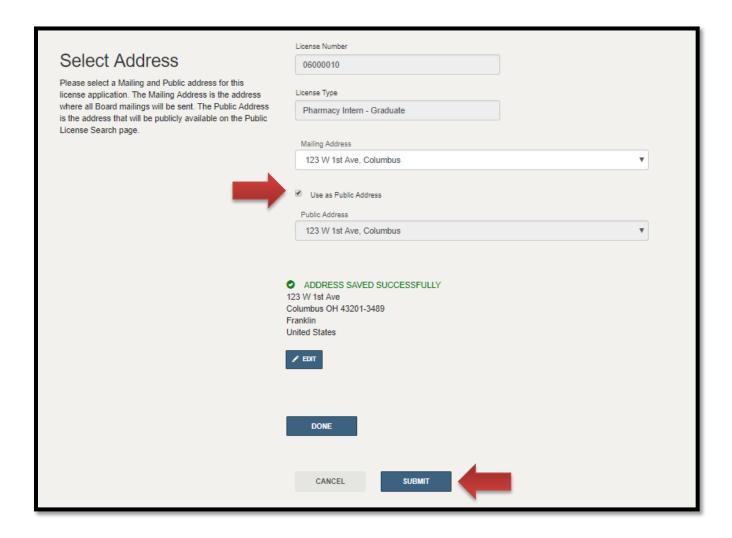
Select the validated address by clicking on the street address.



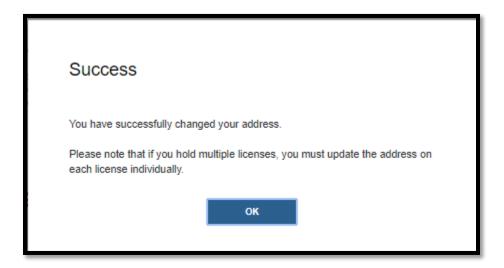
Next, in the mailing address drop down menu, select the new mailing address.



Check the USE AS PUBLIC ADDRESS check box. Then select SUBMIT.



You will then receive a confirmation that your address has been updated.



If you need help logging in, registering, creating an account, or have any other technical issues with eLicense Ohio, please call the eLicense Customer Service Center at 855-405-5514, Monday-Friday, 8:00am to 5:00pm.